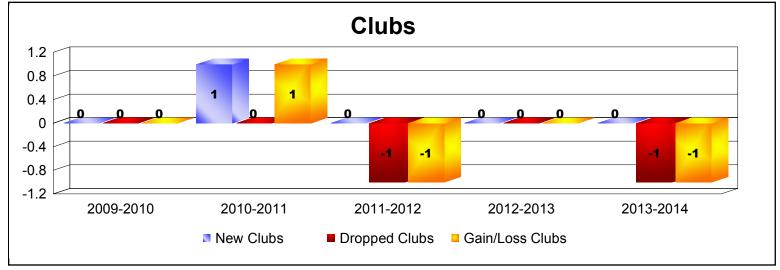
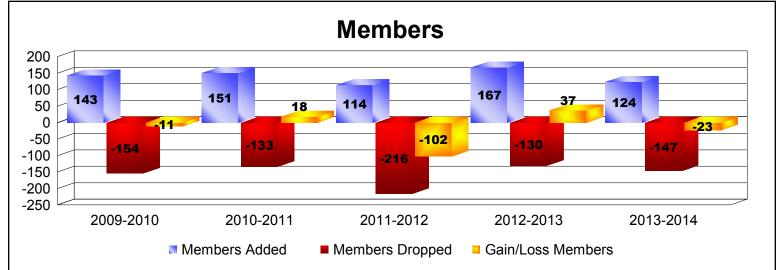
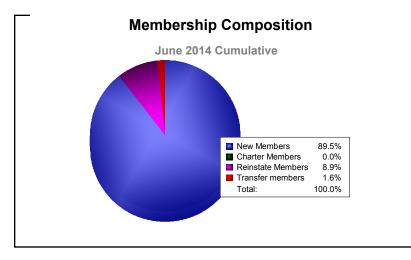
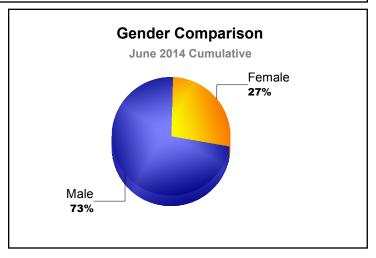
District 9 SW As of June 2014 Cumulative

Year	New Clubs	Dropped Clubs	Gain/ Loss Clubs	New Members	Charter Members	Reinstate Members	Transfer Members	Total Member Added	Total Members Dropped	Gain/ Loss Members
2009-2010	0	0	0	126	9	6	2	143	-154	-11
2010-2011	1	0	1	123	27	1	0	151	-133	18
2011-2012	0	-1	-1	98	0	7	9	114	-216	-102
2012-2013	0	0	0	158	1	4	4	167	-130	37
2013-2014	0	-1	-1	111	0	11	2	124	-147	-23
Average	0	0	0	123	7	6	3	140	-156	-16









MBR0065 Page 1 of 1 9/2/2014 12:31:08PM